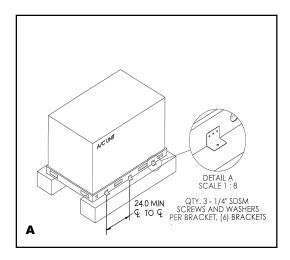

Installation Instruction Carrier/Bryant Roof Top Units - Optional Mounting to <u>Concrete or Stand</u> Usage Chart and Instructions

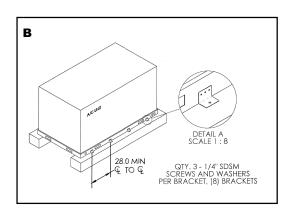
Description/Name:Tie Down Bracket for Concrete or StandVendor:Miami TechPart Number:CBTDC-KGR			
Kit includes:	Qty. 2 Qty. 6 Qty. 2	Tie down Brackets 1/4" x 3/4" Self-Drilling Screws with Washers 3/8" x 2-1/4" Ultra-Wedge Anchors (Note this is for Concrete Installations)	1
	Qty. 1 Qty. 2	Instructions 3/8" x 1" Bolts, Washer and Nuts (Note this is for Rails Systems)	
Roof Top Unit	Carrier	Bryant	Number of Kits

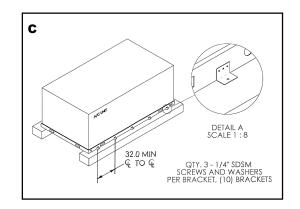
Roof Top Unit	Carrier	Bryant	Number of Kits
Chassis Identifier	Model Number and Tonnage	Model Number and Tonnage	Required
A Chassis 1, 2, 3 & 4	48/50TC, 50TCQ 04 through 07, 48/50KC, 50KCQ, 48/50HC, 50HCQ, 48/50LC 04 through 06 48/50TC 08 through 14, 50TCQ 08 through 12 48/50HC 07 through 12, 50HCQ 07 through 09 48/50LC 07	580J/558J 04, 548J 04 through 07, 582J/559J, 547J, 581J/551J 04 though 06 580J/558J 08 through 14, 548J 08 through 12, 581J/551J 07 through 12, 549J 07 through 09	3 Kit
В	48/50HC 16, 50TCQ and 48/50HC 14, 50HCQ 12,	580J/558J 16, 548J 14, 581J/551J 14, 549J 12	
Chassis 5	48/50LC 08 through 12		4 Kits
C	48/50TC 17 through 30, 50TCQ 17 & 24,	580J/558J 17 through 30, 548J 17 through 24,	
Chassis 6, 7, 8 & 9	48/50HC 17 through 28, 48/50LC 14 through 26	581J/551J 17 through 28	5 Kits

IMPORTANT: for additional details visit our e Commerce Website at: fl.carrierenterprise.com



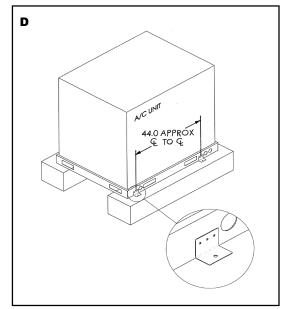





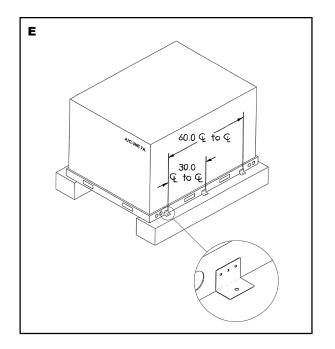


Carrier/Bryant Condensing Units - Optional Mounting to Concrete or Stand Usage Chart and Instructions

Roof Top Unit	Carrier	Bryant	Number of Kits
Chassis Identifier	Model Number and Tonnage	Model Number and Tonnage	Required
D	38AUD Size 12 through 14	569JD 12 through 14	
Chassis 3 & 4	38AUZ and 38AUQ 07 through 14	569JA and 575J 07 through 14	2 Kit
E	38AUD, 38AUZ, and 38AUQ 16	569D, 569JA, 575J 16	
Chassis 6 & 7	38AUD, 38AUZ, and 38AUQ 25	569D, 569JA, 575J 25	3 Kits







SPECAIL NOTE: If you are installing the aforementioned units on a <u>roof curb</u> you need to use a different kit all together. Visit the fl.carrierenterprise.com website and view under dealer resource for Carrier/Bryant Z-Brackets.